

working to find Hompisteett.



2022 Point-in-Time Count:

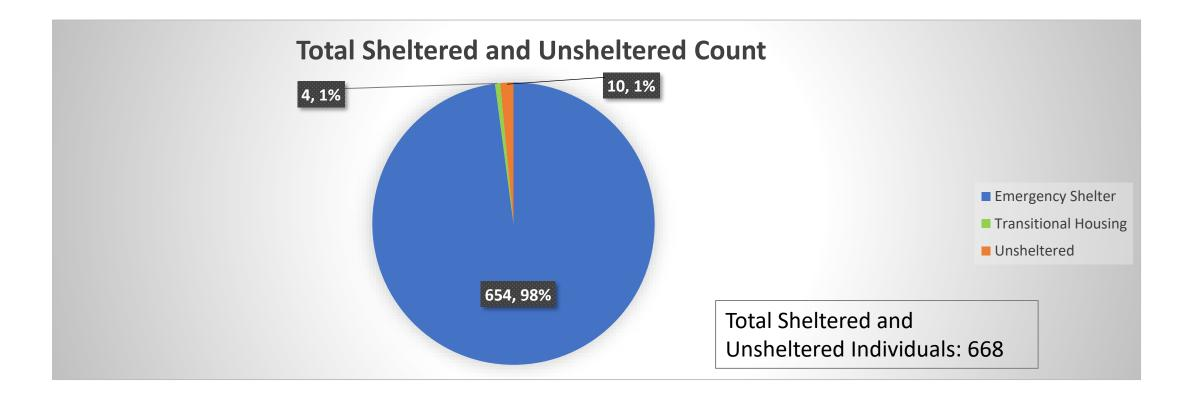
Point-in-Time Count **Everyone Counts, No Matter Where They Live**

Burlington/Chittenden VT - 501

Presented by: Institute for Community Alliances May 5, 2022 at CCHA CoC

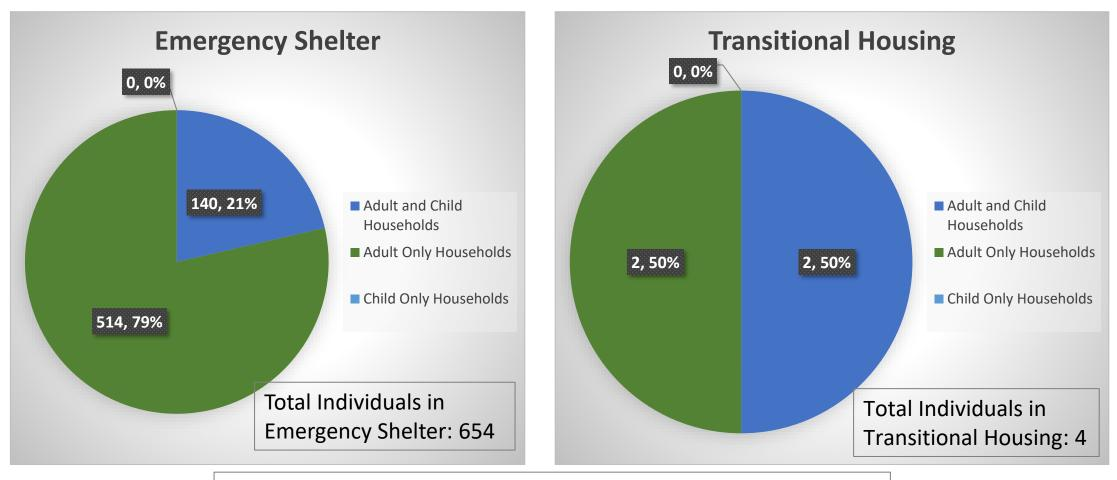
Thank you!

Overall Population EXPERIENCING HOMELESSNESS: Individuals



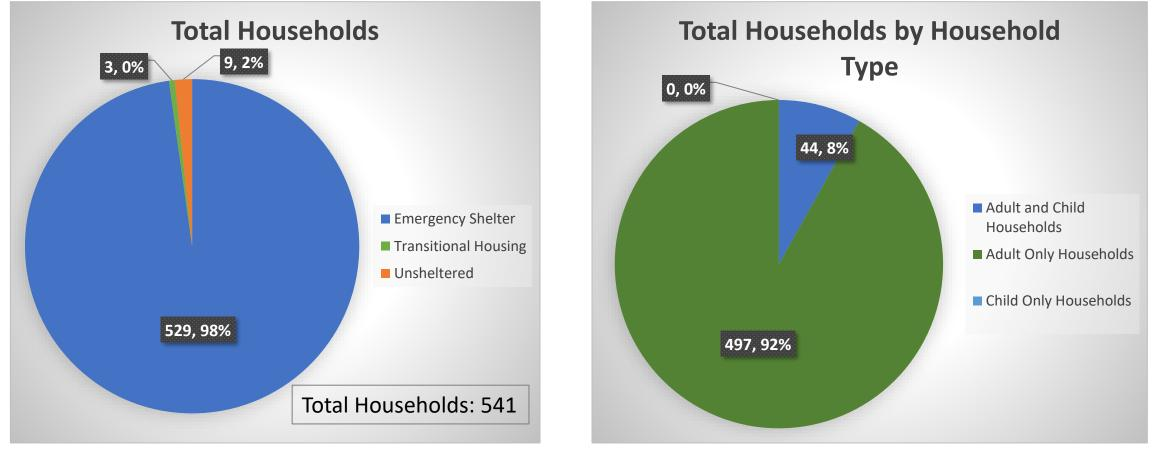
Total Chronically Homeless Individuals = 152

Overall Population EXPERIENCING HOMELESSNESS: Sheltered Individuals



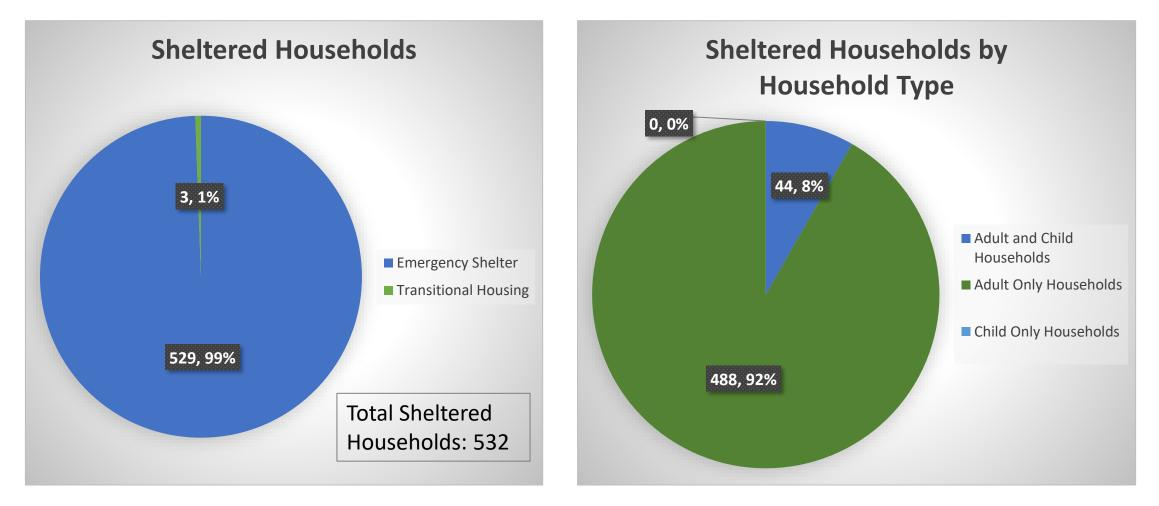
Total Chronically Homeless Individuals in Emergency Shelter = 149

Overall POPULATION EXPERIENCING HOMELESSNESS: Households



Total Chronically Homeless Households in Emergency Shelter = 145

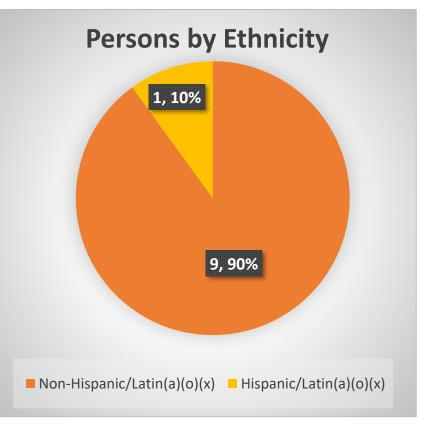
Overall Population EXPERIENCING HOMELESSNESS: Sheltered Households

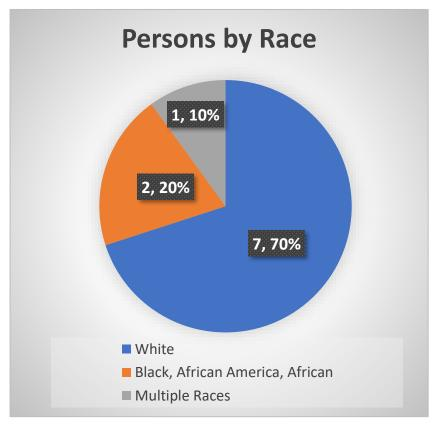


Overall POPULATION EXPERIENCING HOMELESSNESS: Unsheltered

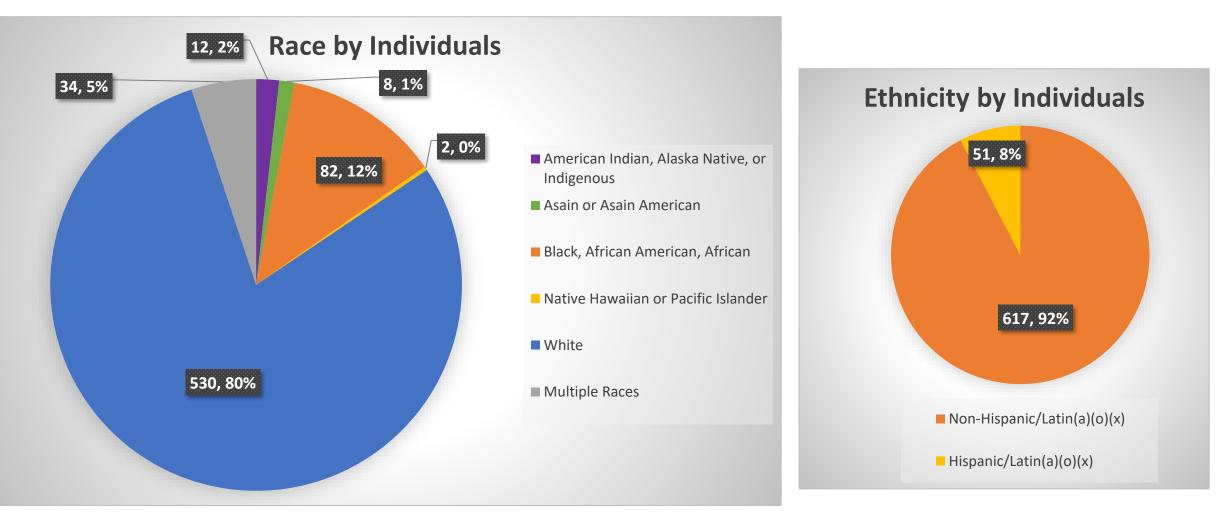
Important Notes The **Unsheltered** breakout includes the following:

- Total Individuals = 10
- Total Households = 9
- Total Unsheltered by Age Range
 - 18 to 24 = 1
 - 24 or older = 9
- Total Unsheltered by Gender Identity
 - Female = 1
 - Male = 9
- Total Unsheltered Chronically Homeless = 3





Overall POPULATION EXPERIENCING HOMELESSNESS: Race and Ethnicity

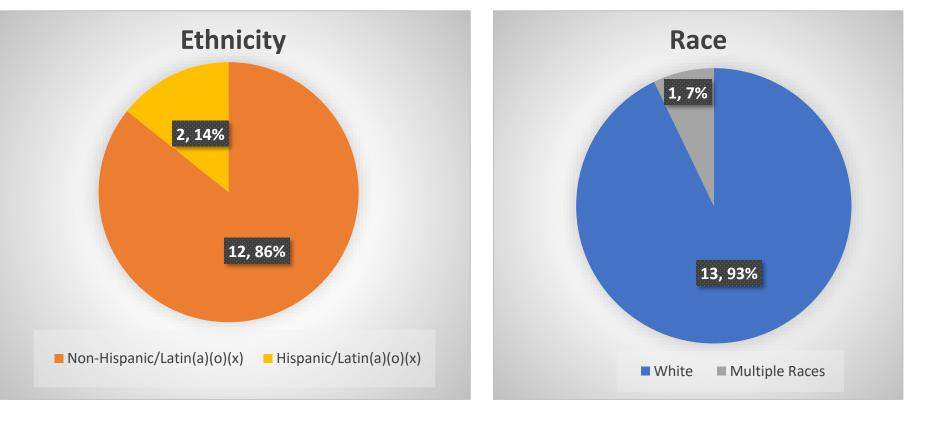


Population Breakout: Veterans

Important Notes: The Veteran breakout includes the following

- Adult Only Households in Emergency Shelter
- Total of 14 households with 16 people
- Total of 14 Veterans in those households
- Total Veteran Gender Identity
 - Male = 13
 - Transgender = 1

Total Chronically Homeless Veterans = 2

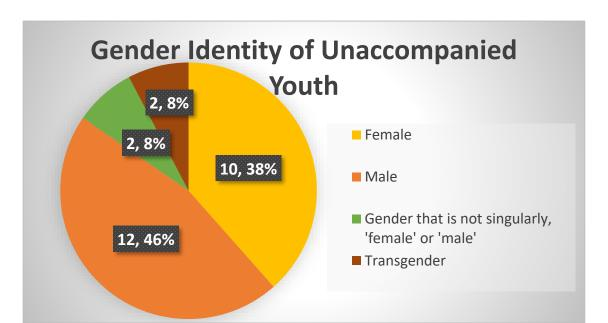


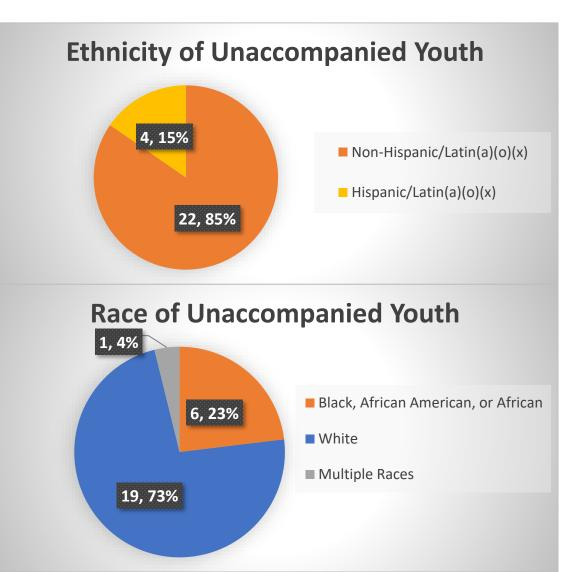
Population Breakout: Unaccompanied Youth

Important Notes

The **Unaccompanied Youth** breakout includes the following:

- Total of 26 individuals in 26 households
 - Emergency Shelter = 25
 - Transitional Housing = 1
- Age range of **all** unaccompanied youth = 18 to 24
- Chronically homeless unaccompanied youth = 3



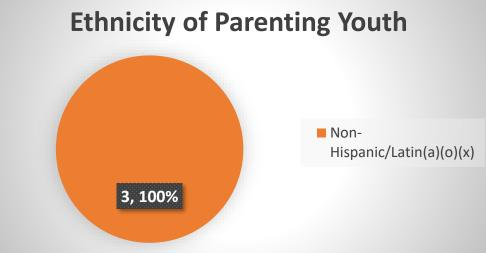


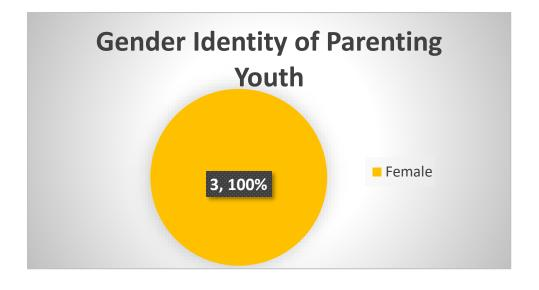
Population Breakout: Parenting Youth

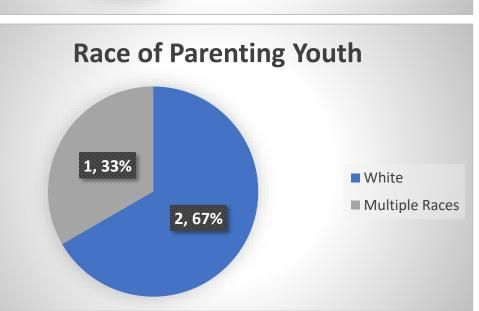
Important Notes

The **Parenting Youth** breakout includes the following:

- Total of 8 individuals in 3 households
 - Emergency Shelter = 8
- Total number of Parenting Youth (age 18 to 24) = 3
- Total number of children in households with Parenting Youth ages 18 to 24 (children under 18 years) = 5
- Total number of Parenting Youth Chronically Homeless = 0 (zero)







Overall Additional POPULATIONS EXPERIENCING Homelessness:

Additional 'Homeless' Populations	Sheltered		Unsheltered	Total
	Emergency Shelter	Transitional Housing		
Adults with a Serious Mental Illness	194	0	5	199
Adults with a Substance Use Disorder	99	0	5	104
Adults with HIV/AIDS	4	0	0	4
Adult Survivors of Domestic Violence	62	3	0	65

Overall Additional Populations Comparing Previous

Years:

Important Notes The Additional Populations Experiencing Homelessness breakout includes:

- Sheltered and Unsheltered data from the night of the PIT
- In the year-to-year comparisons in each category, 2021 did not included an Unsheltered count

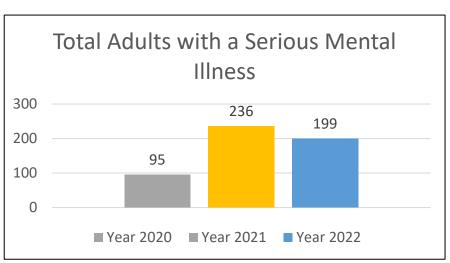
5

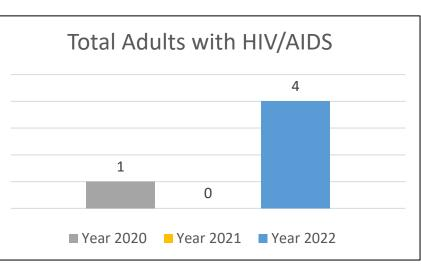
3

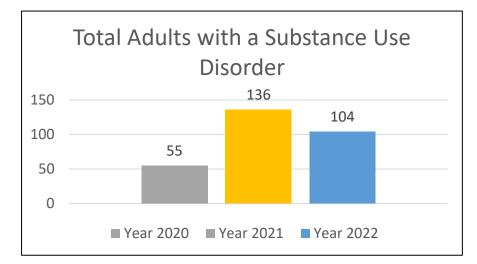
2

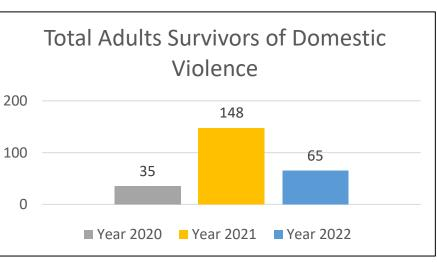
1

0









Total individuals EXPERIENCING HOMELESSNESS Comparing Previous Years:

Important Notes:

- The 2021 PIT count did not include an Unsheltered Count.
- All years' counts were conducted in the month of January.
- Total Persons include all individuals and household types in Emergency Shelter, Transitional Housing, Safe Haven (HUD defined), and Unsheltered (years 2018, 2019, 2020, and 2022)

